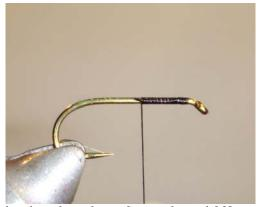

Deerhair Emerger

Hook	TMC100 14 16
Thread	Black 08
Body	CDC bright (white, light grey)
Wingcase/Wing	Deerhair
Thorax	CDC dark grey
Rib	Copper wire fine






1. Tie in the thread to the middle of the hook shank




- 4. Tie in the bright CDC feather with the tip of the feather
- 5. Wind back the thread to the middle of the hook shank



- 2. Tie in the copper wire
- 3. Wind the thread up to the curvature of the hook



- 6. Using a hackle clamp, wind the CDC Feather to the middle of the hook shank
- 7. Tie off the feather and cut off the excess



8. Rib the rear body with the copper wire



10. Tie in the dark CDC feather with the tip of the feather



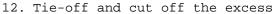
13. Flip the deer hair over the thorax and tie off at the eye of the hook



9. Tie in the deer hair



11. Wind the CDC Feather around the hook shank to form the thorax





14. Wind the head of the fly in front of the deer hair to lift the tips of the hair

- 15. Whipfinish
- 16. Cut off thread