
## Green Chiro

Hook	TMC2487 16
Thread	Black 08
Body	Tying thread
Ribbing	Thread green 06
Cheeks	Tinsel black holographic






1. Tie-in the thread



3. Finish tying in the green thread deep into the curvature of the hook



2. Tie-in 2 strands of green thread



4. Wind back the tying thread to the eye of the hook







- 5. Twist the 2 strands of green thread together and wind them to the eye of the hook
- 6. Tie-off and cut excess



8. Wind an oval head with the tying thread



11. Whipfinnish



7. Tie in holographic tinsel on each side of the hook shank



 Flip the tinsel on both sides back to the eye of the hook
Tie-off and cut excess



- 12. Cover the body with 5-minute epoxy glue
- 13. Stick the fly to a rotating device until the glue is dry

