
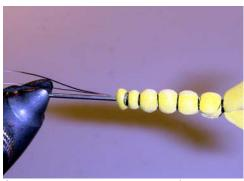
Extended body Mayfly

Hook	TMC103BL 13
Thread	Black 08
Tail	Badger
Body	Polycelon foam yellow
Thorax	Hare dubbing red
Wing	Deerhair






- 1. With a needle, pull two badger hair into the center of the foam strip
- 2. Fix the needle ear in the vise



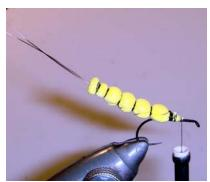
- 6. Wind one turn of thread in front of the foam directly around the needle
- Then wind the next segment of the body (5-6 turns)
- 8. Repeat step 6-7 until the extended body is long enough
- 9. Whipfinnish
- 10. Remove the extended body from the needle



- Tie-in the thread in front of the foam strip.
- Flip the upper and lower part of the foam strip towards the point of the needle
- 5. Wind the first segment of the body (5-6 turns)



- 11. Remove the needle from the vise
- 12. Clamp the hook in the vise
- 13. Tie-in the thread and wind it to the middle of the hook shank



14. Tie-in the extended body



17. Tie-in a bunch of deerhair in front of the thorax



- 15. Twist the dubbing on the tying thread
- 16. Wind thorax on the tie-in point of the extended body



- 18. Wind the head
- 19. Whipfinish
- 20. Add a drop of cement to the head